Solid Brass Compact Accent Luminaire Lamping: Standard MR11, MR16 / MR11, MR16 LED Retrofit

PROJECT

Fixture Description:

The LUNAR SERIES have been designed to provide discreet accent illumination. Made from solid brass they are extremely durable and compact, allowing them to provide maximum controlled illumination in a small decorative housing. The fixtures are available in many hand etched metal finishes. These finishes age gracefully as the brass fixture weathers naturally in the landscape environment.

Specifications:

Construction: Solid brass construction with optional glare shield and light control accessories. Also available as a canopy mount or ground mount accent light.

(See spec sheet for Lunar Post and Stake Mount).

Lamping

Lunar I: $35\,/\,50W$ MR16-FG (w/lens) or 5W/7W MR-16 LED Retrofit - 27K/3K .

Lunar II: $\,$ 20 / 35W MR16-FG or 5W/7W MR-16 LED Retrofit - 27K/3K

Lunar III: 20W MR-11/FG or 2W MR-11 LED Retrofit - 27K/3K.

Electrical: Requires remote 12 volt source.

Mountings: Yoke mount, 1/2" NPT, Canopy Mount or Stake Mount


Labels:

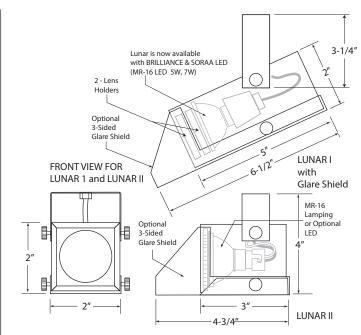
ETL Listed Wet Location - Conforms to UL/1838

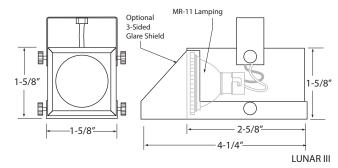
Options:

Diffusers: Diffusion and linear lens. See ordering chart below.

Cat. Number	Description
DL-102	Lunar I (clear or diffusion lens & yoke) lamp NOT included
DLED-102	Lunar I I (clear or diffusion lens & yoke) with LED lamp
DL-104	Lunar II (clear or diffusion lens & yoke) lamp NOT included
DLED-104	Lunar II (clear or diffusion lens & yoke) with LED lamp
DL-133	Lunar III (clear or diffusion lens & yoke) lamp NOT included
DLED-133	Lunar III (clear or diffusion lens & yoke) with LED lamp
DL-210	3-sided glare shield for Lunar I & II
DL-212	14" stake for Lunar I, II & III
DL-213	30" stake for Lunar II, II & III
DL-215	3-sided glare shield for Lunar III
DL-230	2" round canopy for all fixtures
DL-231	3-3/4" round canopy for all fixtures
DL-235	5" round canopy for all fixtures
DL-224	Honeycomb Louver
DL-226	Diffusion lens for all fixtures
DL-227	Linear lens for all fixtures
DL-228	Clear lens for all fixtures - standard







Finishes:

Lamps:

1. Verdè 2. Satin Nickel 3. Copper Bronze 4. White* 5. Ancient Bronze 6. Brass Bronze 7. Custom 8. Copper Plate 9. Ancient Verdè 10. Grey Bronze 11. Rust Brown* 12. Black* 13. Pewter 14. Oil Rubbed Bronze 15. Copper Edge Bronze 16. Black Iron Textured* 17. Copper Bronze Powder Coat* (*powder coat finish)

Lunar I: 20 or 35W bi-pin MR16 FG; 4W/5W/7W MR16 LED Retrofit 27K/3K Lunar II: 20 or 35W bi-pin MR16 FG; 5W/7W MR16 LED Retrofit 27K/3K Lunar III: 20W bi-pin MR11 FG; 2W MR11 LED Retrofit 27K/3K

To Form a Catalog Number:	Part No. DL-102	Optics 1 210	Optics 2 224	Lamp MR16-5-LED	Beam Spread 35	Mounting 212	Finish 5
Which Specifies: DLED-102 DL-102 DLED-104 DL-104 DLED-133 DL-133	DL-102	210 - Glare Shield (Lunar I & II) 215 - Glare Shield	224 - Honeycomb Louver	MR11-20 (20W for Lunar III) MR11-2W-LED	•	212 - 14" Stake (Lunar I, II and III)	5 - Ancient Bronze
	(Lunar III)		(2W for Lunar III) MR16-20 (20W for Lunar I or II) MR16-35 (35W for Lunar I or II) MR16 5/7W LED (for Lunar I & II only	Spot or Narrow Flood 15/30/60/120 Degree for MR16 LED	See all mounting options above left	See all finishes above	

Ordering Example: DLED-102-210-224-MR16-5-30D-212-5

